

# **International Journal of Oral and Dental Health**

#### **RESEARCH ARTICLE**

#### Mwanza et al. Int J Oral Dent Health 2023, 9:152 DOI: 10.23937/2469-5734/1510152 Volume 9 | Issue 2 **Open Access**



Lukulula Enock Mwanza<sup>1\*</sup>, Ronald Fisa<sup>2</sup> and Bassim Birkland<sup>3</sup>

<sup>1</sup>Master of Public Health Student, School of Public Health, University of Zambia, Zambia <sup>2</sup>Lecturer and Researcher, Medical Statistics and Biostatistics, University of Zambia, Zambia <sup>3</sup>Lecturer, Department of Community and Family Medicine, School of Public Health, University of Zambia, Zambia

\*Corresponding author: Lukulula Enock Mwanza, BDS, Master of Public Health Student, School of Public Health, University of Zambia, P.O. Box: 50110, Lusaka, Zambia, Tel: +260977433445

#### Abstract

Background: The burden of oral diseases has been identified as one of the major public health problems globally. Like many other African nations, Zambia faces a high burden of oral diseases. This study aimed to identify factors that influence oral health-seeking behaviour among adult dental patients at the Dental Training School in the Lusaka District of Zambia.

Methods: This was a cross-sectional study conducted at the Dental Training School in the Lusaka district on 384 adult dental patients (244 females and 140 males) selected using a systematic random sampling method. Data were collected using a modified World Health Organization questionnaire based on Andersen's behavioral model of health service use. The collected data were analyzed using the STATA 15.0 software. Descriptive and inferential statistical analysis was done mostly through frequency, percent (%), and multivariate analysis was conducted using binary logistic regression.

Results: The study found that the majority of the participants (81.2%) had oral diseases, and less than half of them (48.2%) had never visited the dentist in the last 12 months. The few participants (27.9%) who visited the dentist only did so when they had pain. Factors that influenced oral healthseeking behavior included being male (p-value = 0.02), being in the age group of 20-29 years (p-value = 0.044), and being unemployed (p-value = 0.011).

Conclusion: Most of the study participants did not seek oral health care services despite having dental diseases, and those that visited the dentist only did so when they had pain. Less than half of the study participants cited a lack of money as the main reason for not seeking oral healthcare.

#### **Keywords**

Zambia, Health-seeking behavior, Oral health, Adult dental patients

## Introduction

Oral diseases pose a major health burden for many countries and affect people throughout their lifetime, causing pain, discomfort, disfigurement, and even death [1]. The impact of untreated oral diseases results in pain and impairment of function and ultimately affects the quality of life considerably [2]. These consequences are easily avoidable if people seek oral health care on time. Good oral health seeking behavior promotes not only early detection of oral diseases but also prompt clinical interventions.

In Africa, several factors, including poor oral health services, demographic factors, attitudes, and inadequate awareness information, are reported to be serious hindrances to treating dental diseases [3]. This notwithstanding, a few studies that have been done within Africa confirm the poor status of access to oral health care services [4]. In 2004, a study conducted in Burkina Faso found that 61% of people aged 35-44 had never visited a dentist [3]. Studies done in Nigeria reported that between 52 and 80% of the respondents had never been to a dentist [5-7]. According to



Citation: Mwanza LE, Fisa R, Birkland B (2023) Factors Influencing Oral Health-Seeking Behaviour among Adult Dental Patients at the Dental Training School, in the Lusaka District of Zambia. Int J Oral Dent Health 9:152. doi.org/10.23937/2469-5734/1510152

Accepted: May 01, 2023: Published: May 03, 2023

Copyright: © 2023 Mwanza LE, et al. This is an open-access article distributed under the terms of the Creative Commons Attribution License, which permits unrestricted use, distribution, and reproduction in any medium, provided the original author and source are credited.



additional studies conducted in Tanzania, only 26.5% of respondents who suffered from oral pain sought oral health services [8].

Despite the fact that many oral diseases are preventable, according to the WHO (2004), Zambia, like many other African countries, faces a massive oral disease burden, with 80% of the population reporting having been affected by oral diseases [9]. Although many studies have investigated oral health-seeking behavior elsewhere [10,11], there is a specific paucity of information on core factors that influence oral healthseeking behavior in Zambia. A study conducted in South Africa reported that low utilization of oral health was due to high dental service costs, long-distance travel, and bad dental services linked to the poor attitude of dental professionals [12]. However, there is limited literature published on the factors that influence oral healthseeking behaviour in Zambia. It is against this knowledge gap that this study aimed at identifying factors that influenced oral health-seeking behaviour among adult dental patients in the Lusaka district of Zambia.

## Methodology

This cross-sectional study was conducted at the Dental Training School Clinic in the Lusaka district of Zambia between September and October 2021. The sample size was 384. The study participants were adult dental patients coming from various parts of the Lusaka district seeking oral health services at the Dental Training School Clinic. Systematic random sampling was used to select the study participants. Informed consent was obtained prior to the administration of the questionnaire. Participants who had not lived in the Lusaka district for the previous twelve months or who had severe oral-related pain were excluded. The tool for data collection was a pre-tested, modified WHO questionnaire (2013) that had structured, closed-ended questions. The questionnaire elicited information on demography details, participant's knowledge and attitude towards oral healthcare, and health system barriers to oral health services. The questionnaire was administered by reading out the questions to the participants. Participants were given time to think before answering the questions. Data analysis was done using the STATA 15.0 software (Stata Corporation, College Station, USA), and data were presented in tabular and graphic form. Multivariate analysis was conducted using binary logistic regression. The P-values less 0.05 with 95% Confidence Intervals were used to assess statistical significance.

## **Ethical Consideration**

The study proposal was approved by the University of Zambia Biomedical Research Ethics Committee (UNZABREC approval no: 1481-2021), and permission to conduct the research was granted by the National Health Research Authority (Ref no: NHRA00003/4/05/2021).

## Results

#### **Demographic attributes of respondents**

The study included 384 people, with females accounting for 244 (63.54%) and males accounting for 140 (36.46%). The age of the mothers ranged from 20 years and above, with a mean average age of 37 years (SD 10.9). More than half of the participants were female (63.54 percent), 30-39 years-old (32.55 percent), married (54.95 percent), living in a low-cost area (43.08 percent), having tertiary education (46.61 percent), employed (35.42 percent), low-income (43.75 percent), and using public transportation to visit the clinic (65.10 percent) (Table 1).

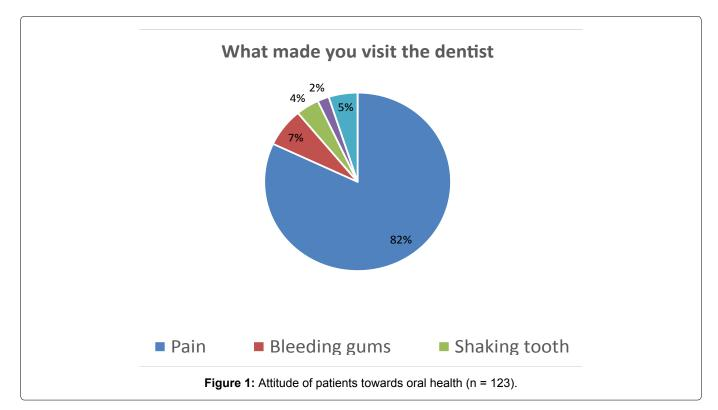
Table 1: Demographic attributes of respondents (n = 384).

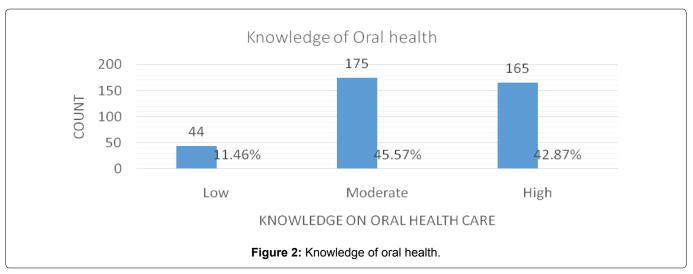
Characteristic	Frequency	Percent (%)					
The age group (years) Mean ± SD = 37 years ± 10.59							
20-29	108	28.13					
30-39	125	32.55					
40-49	83	21.61					
> 50	68	17.71					
Total	384	100.0					
Gender							
Male	140	36.46					
Female	244	63.54					
Total	384	100.00					
Marital status							
Unmarried	130	33.85					
Married	211	54.95					
Others	43	11.20					
Total	384	100.00					
Residence							
Low cost	165	43.08					
Medium cost	152	39.69					
High cost	66	17.23					
Total	384	100.0					
Level of education							
Primary	58	15.10					
Secondary	147	38.28					
Tertiary	179	46.61					
Total	384	100.00					
Occupation							
Unemployed	122	31.77					
Self employed	126	32.81					
Employed	136	35.42					
Total	384	100					
Level of income							
< 500 ZMK	168	43.75					
501-1500 ZMK	85	22.14					
1501-2500 ZMK	26	6.77					

> 2501 ZMK	105	27.34			
Total	384	100.0			
Mode of transport					
Public transport	250	65.10			
Private transport	114	29.69			
Others	20	5.21			
Total	384	100.0			

## Attitude of participants towards oral health

The attitude of respondents towards oral health was assessed based on their responses to what made the participants seek oral health care. Those who visited the dentist only for pain relief were considered to have a negative attitude towards oral health. The results show that the majority of participants (82%) visited the dentist because of pain (toothache). This indicated a



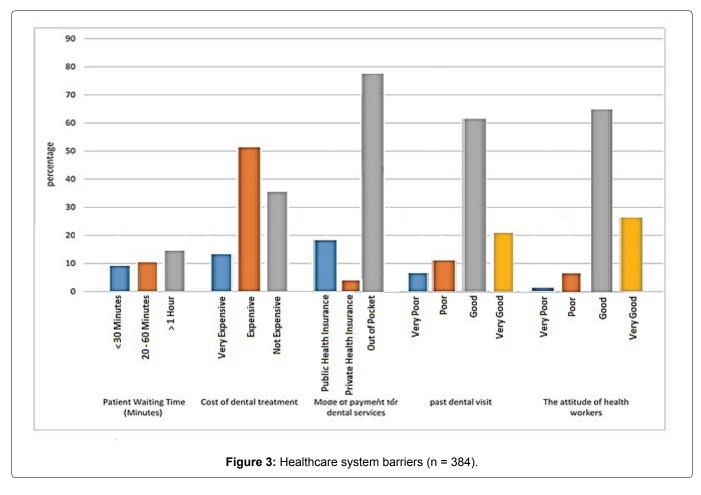


negative attitude toward oral health aimed at pain relief only (Figure 1).

## Knowledge of oral health

The level of knowledge was measured using fourteen (14) questions. The questions focused on causes of oral disease, oral hygiene, and oral health services. Those who correctly answered at least five questions were considered to have low knowledge of oral health care.

The participants who answered five to ten questions correctly were considered to have moderate knowledge, while those who correctly answered more than ten questions were considered to have high knowledge of oral health care. The study found that less than half of the participants (45.57%) had moderate knowledge of oral health care, followed by those who had high and low knowledge, 42.87% and 11.46%, respectively (Figure 2).



#### Healthcare system barriers

It is depicted in Figure 3 below that out of 123 respondents who visited the dentist in the last 12 months, less than one quarter of the participants (14.58%) had more than one (1) hour of waiting time, more than half of the participants (51.30%) indicated that the cost of dental treatment was expensive, and more than three quarters of the participants (77.86%) used out-of-pocket as a mode of payment for oral health services. While more than half of the participants (61.46% and 65.36% indicated that their past dental visit experience and the attitude of oral health workers were good respectively.

#### Oral health-seeking behaviour among adults

This revealed that the majority of the study participants (80.21%) experienced oral-related pain in the past 12 months. Despite the majority of the study participants having oral-related pain, about one-third of them (34%) sought oral healthcare. Further, the study indicated that less than half of the respondents (48.18%) did not visit the dentist in the past 12 months, and less than half of the participants cited a lack of money as the reason for not going to the dentist (Table 2).

#### **Binary logistics regression**

To further validate the association of variables, a binary logistic regression analysis was conducted to establish the degree or further association of factors influencing oral health-seeking behaviour among adults for essential variables in the table below.

In Table 3, it is demonstrated that male participants were less likely to seek oral health care compared to female participants. This was statistically significant p-value of 0.02. When compared to respondents aged 50 and older, respondents aged 20 to 29 years were less likely to seek oral health care. This was statistically significant with a p-value of 0.044.

Furthermore, being unemployed reduced the chances of seeking oral health care when compared to respondents in formal employment. This was statistically significant with a p-value of 0.011. In addition, the participants who earned an income of 500 ZMK had a high likelihood of seeking oral health services compared to respondents who earned 2501 ZMK, and this was statistically significant with a p-value of 0.027. Furthermore, participants who earned between 501-1500ZMK were more likely to seek oral health compared to respondents that earned 2501ZMK, and this was statistically significant with a p-value of 0.027.

## Discussion

The study aimed at identifying factors that influenced oral health-seeking behaviour among adult dental patients at the Dental Training School in the Lusaka district of Zambia. The study found that the majority of the participants (81.2%) had oral diseases, and almost half of the study participants (48.2%) never

Characteristic	Frequency	Percent (%)	
During the past 12 months, did your teeth or mouth caus	e any pain or discomfort?		
Yes	308	80.21	
No	76	19.79	
Total	384	100.0	
How long have had a dental problem?	i		
More than 12 months	183	47.66	
Less than 12 months	125	32.55	
Total	308	80.21	
Did you visit a dentist in the last 12 months?			
Yes	123	32.03	
No	185	48.18	
Total	308	80.21	
What made you not visit the dentist in the past 12 mo	onths?		
No oral disease	28	7.29	
Oral disease is not severe	46	11.98	
No time	28	7.29	
No money	58	15.10	
Long-distance to the dental clinic	25	6.51	
Total	185	48.18	

Table 2: Oral health-seeking behaviour among adults (n = 384).

Table 3: Binary logistics regression.

Variable		Unadjusted estimates			Adjusted estimates		
	Odds	(95% CI)	P-value	Odds ratio	(95% CI)	P-value	
	ratio						
Gender: Female		Ref			Ref		
(Male)	0.736	(0.467, 1.158)	0.185	0.370	(0.161, 0.83)	0.02	
Age group: > 50 yrs.	Ref			Ref			
(20-29)	0.62	(0.313, 1.158)	0.129	0.343	(0.121, 0.974)	0.044	
(30- 39)	0.723	(0.387, 1.351)	0.309	0.390	(0.143, 1.065)	0.066	
(40-49)	1.135	(0.586, 2.197)	0.707	0.742	(0.265, 2.077)	0.570	
Education: Tertiary	Ref	Ref			Ref		
Primary	0.701	(0.365, 1.347)	0.287	0.450	(0.146, 1.384)	0.164	
Secondary	0.787	(0.493, 1.256)	0.314	0.472	(0.201, 1.109)	0.085	
Occupation: Formal	Ref			Ref			
Self-employed	0.803	(0.478, 1.350)	0.408	0.291	(0.077, 1.094)	0.068	
Unemployed	0.710	(0.422, 1.196)	0.198	0.279	(0.105, 0.742)	0.011	
Income: 25001 ZMK	Ref			Ref			
< 500 ZMK	0.958	(0.573, 1.604)	0.871	4.800	(1.198, 19.232)	0.027	
501-1500 ZMK	0.799	(0.431, 1.479)	0.475	3.594	(1.167,11.067)	0.026	
1501-2500 ZMK	0.575	(0.212, 1.559)	0.277	0.689	(0.134, 3.536)	0.656	

visited the dentist in the last 12 months despite having oral diseases. Less than half of the study participants reported a lack of money as one of the reasons for not seeking oral health services. This finding is consistent with the report by the Ministry of Health of Zambia that revealed that the country faced a huge burden of oral diseases, with 80% of the population reporting being affected [9]. Concerning lack of money for oral health services, this study accords well with other previous studies done in the region that reported that many patients have poor access to oral health services due to their inability to pay for dental services [8,10,11].

Despite the majority of the participants (81.2%) having oral diseases, only one-third of the respondents

(32%) visited the dentist in the last twelve (12) months. This finding is similar to studies done in Burkina Faso and Nigeria that found only 28% of respondents used oral health facilities in the last twelve (12) months and only 20.5% utilized oral health facilities, respectively [11,12].

Gender has been identified as one of the influencing factors in health-seeking behaviour. This study revealed that more females (68.3%) visited the dentist in the last 12 months compared to male participants (31.7%). Similarly, Zyambo, et al. [13] found that women utilized health services more often than men in urban areas [13]. These findings were also consistent with the studies done in the region [14]. Choi, et al. argued that women have a greater demand for oral health services because they are more concerned with esthetic appearances than men [15]. However, the present study finding contrasts the study findings in India that concluded that women utilized oral health services less due to high work demands in the field of agriculture [16], and it is speculated that the possible reason might be the difference in culture and lifestyles.

The age group of 30-39 years (33.5%) sought oral health services more than the other age groups. This finding is consistent with Bommireddy, et al. who concluded that seeking dental care was found to increase with an increase in age [16]. These findings are also consistent with other international studies [17,18]. However, the current study's findings differ from those of previous studies conducted in Burkina Faso [11] and India [19]. The differences in findings in India and Burkina Faso could be attributed to the fact that the majority of respondents in this study were relatively young and the study respondents were those who visited the oral facility, respectively.

As regards knowledge and attitude towards oral health care, less than three-quarters of the respondents (71.35%) knew that they can only visit a dentist when they are in pain (toothache). This is similar to the study conducted by Chambisha, et al. among primary school teachers from public schools in Ndola district, Zambia, which concluded that the most common reasons for dental visits were relief of pain (66.2%), regular (preventive) visits (28.9%), and bleeding gums (17.4%) [20]. This finding is also consistent with the two studies done in Nigeria, which concluded that 66% of respondents visited dentists for acute pain relief [12] and 55.8% consulted the dentists only when there was pain, while 27.3% had never visited the dentist [10]. Similarly, these findings reveal a lack of oral health awareness about the complications of oral diseases. Furthermore, these findings provide a foundation for the formulation of community oral health education messages.

Long waiting times impact negatively on oral healthseeking behaviour causing increased anxiety about dental treatment [21]. Only less than a quarter of the respondents who had visited the dentist in the past 12 months had to wait more than an hour to be seen. These findings are in consonance with those reported for South Africa [22] and Malaysia [23]. The possible reasons for the long waiting time could be due to the fact that Dental Training School is a referral center, easy accessibility makes the clinic vulnerable to self-referral, and there may be a shortage of dental staff. Concerning the shortage of oral health personnel, the Ministry of Health report revealed that the shortage of dental staff in the country stood at 63.4% in 2011 and 66% in 2016 [24]. However, measures aimed at addressing long waiting times at oral health facilities are highly recommended.

Evidence supports that effective interpersonal communication between the dentist and the patient helps to reduce anxiety about dental treatment and promotes good oral health-seeking behavior [22]. More than half of the participants indicated that the attitude of oral health workers and their past dental experiences were good. However, this study's findings contrast with the results reported by Broder, et al. [25], who concluded that poor interpersonal communication by dental professionals was a significant barrier for dental patients seeking oral health services in the United States of America. The possible explanation could be due to differences in sample sizes.

## **Limitations of the Study**

The results of this study are specific to Lusaka District and cannot be generalized to the rest of Zambia. In addition, because this study was carried out at a health facility, the respondents may have felt compelled to indicate that they attended dental services. Secondly, the cross-sectional design precludes causal inferences, and only associations can be drawn from the study. However, this study has provided some necessary information that might help plan appropriate oral health intervention programs and offer a foundation for future studies among the study group.

## Conclusion

The majority of the study participants did not seek oral healthcare services despite having oral diseases, and those that visited the dentist only did so when they were in pain. The study participants complained of a lack of money as the main reason for not visiting the dentist.

## **Competing Interests**

The author declares that there is no conflict of interest regarding the publication of this paper.

## Acknowledgement

The author would like to acknowledge the support rendered by the management and staff at the Dental

Training School, as well as the academic staff of the University of Zambia, School of Public Health.

# Author's Contribution

LEM conceived the study, and did data collection, BB and LEM developed the conceptual framework, provided insights in introduction, methodology and discussion. RF and LEM performed the data analysis. Then LEM and RF reviewed and edited the final copy of the Manuscript.

# Funding

No financial support was received for this study.

# References

- 1. WHO (2022) World Health Oral Report, Geneva, Switzerland.
- Petersen PE, Kwan S (2004) Evaluation of communitybased oral health promotion and oral disease prevention-WHO recommendations for improved evidence in public health practice. Community Dent Health 21: 319-329.
- Petersen, Erik P, Baez, Ramon J, WHO ((2013)) Oral health surveys: Basic methods. (5<sup>th</sup> edn), World Health Organization.
- Okullo I, Åstrøm AN, Haugejorden O (2004) Social inequalities in oral health and in use of oral health care services among adolescents in Uganda. Int J Paediatr Dent 14: 326-335.
- 5. Ikpefan DO, Erhabor P, Azodo CC (2020) Oral health awareness and care seeking behaviours among public and private dental clinics attendees. Nig J Dent Sci 3: 9-15.
- 6. Sofola OO (2010) Implications of low oral health awareness in Nigeria. Niger Med J 51: 131-133.
- Orenuga OO, da Costa OO (2006) Characteristics and study motivation of clinical dental students in Nigerian Universities. J Dent Educ 70: 996-1003.
- Kikwilu EN, Masalu JR, Kahabuka FK, Senkoro AR (2008) Prevalence of oral pain and barriers to use of emergency oral care facilities among adult Tanzanians. BMC Oral Health 8: 28.
- 9. National health policy: A Nation of healthy and productive people, Republic of Zambia.
- 10. Ajayi DM, Arigbede AO (2012) Barriers to oral health care utilization in Ibadan, South West Nigeria. Afr Health Sci 12: 507-513.
- Varenne B, Petersen PE, Fournet F, Msellati P, Gary J, et al. (2006) Illness-related behaviour and utilization of oral health services among adult city-dwellers in Burkina Faso: Evidence from a household survey. BMC Health Serv Res 6: 164.

- 12. Osuh ME, Oke GA, Asuzu MC (2014) Dental services and attitudes towards its regular utilization among civil servants in ibadan, Nigeria. Ann Ib Postgrad Med 12: 7-14.
- 13. Zyaambo C, Siziya S, Fylkesnes K (2012) Health status and socio-economic factors associated with health facility utilization in rural and urban areas in Zambia. BMC Health Serv Res 12: 389.
- 14. Masalu JR, Kikwilu EN, Kahabuka FK, Senkoro AR, Kida IA (2009) Oral health related behaviors among adult Tanzanians: A national pathfinder survey. BMC Oral Health 9: 22.
- 15. Choi JW, Choi Y, Lee TH, Jung LH, Ju YJ, et al. (2019) Employment status and unmet dental care needs in South Korea: A population-based panel study. BMJ Open 9: e022436.
- 16. Bommireddy VS, Gayathri Naidu SSN, Kondapalli TP, Kommineni HC, Madem R, et al. (2020) Oral hygiene habits, oral health status, and oral health care seeking behaviors among spinning mill workers in Guntur district: A crosssectional study. J Family Med Prim Care 9: 3025-3029.
- 17. Liu L, Zhang Y, Wu W, Cheng R (2015) Characteristics of dental care-seeking behavior and related sociodemographic factors in a middle-aged and elderly population in northeast China. BMC Oral Health 15: 66.
- Suominen AL, Helminen S, Lahti S, Vehkalahti MM, Knuuttila M, et al. (2017) Use of oral health care services in Finnish adults-results from the cross-sectional Health 2000 and 2011 Surveys. BMC Oral Health 17: 78.
- 19. Locker D, Gibson B (2005) Discrepancies between selfratings of and satisfaction with oral health in two older adult populations. Community Dent Oral Epidemiol 33: 280-288.
- 20. Chambisha L, Anthony SN, Siziya S (2017) Oral hygiene practices and oral health care seeking behaviours among primary school teachers in Ndola, Zambia. Tanz Dent 20.
- 21. Coffey PA, Giusto DJ (1983) The effects of waiting time and waiting room environment on dental patient's anxiety. Aust Dent J 198: 139-142.
- 22. Motloba PD, Ncube O, Makwakwa LN, Machete ML (2018) Patient waiting time and satisfaction at a Tertiary Dental School. S Afr Dent J 73: 400-405.
- 23. Saddki N, Yusoff A, Hwang YL (2010) Factors associated with dental visit and barriers to utilization of oral health care services in a sample of antenatal mothers in Hospital University Sains Malaysia. BMC Public Health 10: 75.
- 24. Non-communicable diseases and their risk factors. Zambian National strategic plan.
- 25. Broder HL, Russell S, Catapano P, Reisine S (2002) Perceived barriers and facilitators to dental treatment among female caregivers of children with and without HIV and their health care providers. Pediatr Dent 24: 301-308.

